

Caption Listing VFO Pre-Order Job Aid

Included:

Directory Listing Common Terms

View Full Caption Listing

View Listings Indented with Caption Listing

View 'SEE' Listing



Finding Name	Listings can be queried by entering the exact name of the directory listing in the FINDINGNAME field. Up to twelve characters of the listed name can be entered, with no spaces or punctuation. A % sign can be used as a wildcard. Example: robertsja%	
Listed Telephone Number	Listings can be queried by entering the telephone number in question. If there is one or more published listings for a telephone number, the listing(s) are returned. If the telephone number in question is non-listed or non-published, a message stating so is returned. The LTN field contains this information. Restriction: an LTN query is available only on the SL style code.	
	The second secon	
Style Codes	Directory listing searches include listings for these style codes:	
	CH – Caption Header	
	CI – Caption Indent	

CS – Caption Sub-header SL – Straight line (Single line)

Directory Listing Common Terms

List ID	A unique list id is assigned to every directory listing in DPI. A list id is equal to the listed telephone number followed by a number indicating the version of its appearance. An example is listed below.	
Listed Number	Directory Listing	List ID
765-442-8212	Jay's Pizza 123 Main St	7654468212 <u>1</u>
765-442-8212	J & J Pizzeria 123 Main St	7654468212 <u>2</u>

Package ID	A package id is assigned to each directory listing. The first 10 digits of a package id identify the BTN of the account on which the listing appears. The last 5 digits of the id identify the unique version or sequence of the listing. Two examples are shown below. Jay's Pizza: Both listings for Jay's Pizza and J & J Pizzeria are on the same account BTN Payne Seymour Dr: Each listing is for a different number shown by the first 10 digits of thepkgid.	
Listed Number	Directory Listing	Package ID
765-442-8212	Jay's Pizza 123 Main St	7654468212000 <u>01</u>
765-442-8212	J & J Pizzeria 123 Main St	7654468212000 <u>02</u> Example 2: This example shows that each listing appears on a separate account BTNs.
Listed Number	Directory Listing	Package ID
765-552-1313	Payne Seymour Dr	7655521313000 <u>01</u>
765-552-1313	Payne Seymour Dr	 765444800000001 See note below Note: the last example appears within a caption listing on 765-444-8000.

Directory Listing Common Terms

Determining the MTN

Single line account

The MTN (Main Telephone Number) is required on all completed DL forms. To find the MTN for an existing directory listing, attempt to find the listing using the listed number.

The following general rules apply:

- When the listed number is a straight line listing, the MTN value is equal to the listed phone number.
- When the listed number is within a caption, the MTN value is equal to the telephone number on which the caption is built. This TN can be a Retail or CLEC account.
- The MTN can always the first 10 digits of the PKGID.

To understand a caption listing it is necessary to pull the package id and list ids. We will use the caption for Wabash Community Unit School District No 348 for our example in this document.

Caption Listing as seen in the directory book

1	Wabash Community Unit School District No 348
2	Board of Education Office/Superintendent 218 W 13th Street
3	Director of Instruction 201 Pear Street Mt Crml
2	South Elementary School 715 W 3rd St Mt Carmel 263-3851
9	North Intermediate Center of Education 1300 N Walnut Street Mt Crml
3	Pre-K Program. 262-4623 Project C.A.R.E.S. 263-3044
13	Mt Carmel Middle School 1520 Poolar St
0	Mt Carmel High School 201 N Pear St
2	Mt Carmel
0	201 Pear Street
5	12626 Highway 1 Mt Crml

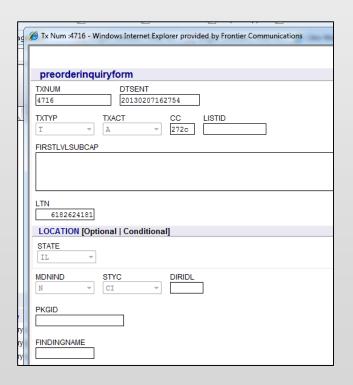
To begin let's start with something we know. We know that the first listing in the caption is 618-262-4181. We submit a Directory listing preorder to obtain the package id and list ids. The following fields will be populated.

TXTYP: TXACT: A

CC: 272C

LTN: 6182624181

State: IL MDNIND: N STYC: CI



The preorder results are returned, providing us with the package id and the list id.

	Response
header	
nterfaceid	FRONTIER-FRT-LSR-SND-P0-0B
nessagetype	EDI
ordertype	PREORDER
senderid	FTRPO
eceiverid	FTRRCVP0
sogversion	9.30
response	
ransactiontype	855
ransactionsetpurposecode	11
acknowledgmenttypecode	AT
preorderinquiryresponse	
xnum	4716
ltsent	2013020716:27:00
xtyp	T
oc .	272c
ocationSection	
state IL	
irsast	IL
directorylistingdata	
pa	LZ
ndnind	N
ip	62863
ano	218
asn	13TH ST
city	MOUNT CARMEL
indingname	BOARDOFEDUCA
ano	218
asn	W 13th Street
listing	
tn	6182624181
iridl	020716
oi	1
kgid	618262418100001
istnm	Wabash Community Unit School District No 348
text	Board of Education Office/Superintendent
eatn	6182624181
istid	61826241811

To take a closer look at the details of a caption listing two additional searches are necessary.

- 1) Search by Package id
- 2) Search by List id

Note: Searching by package id returns the details of the caption header, caption indents and sub captions. To perform this search, utilize the same TXNUM previously used during the first step, by clicking on the change button.

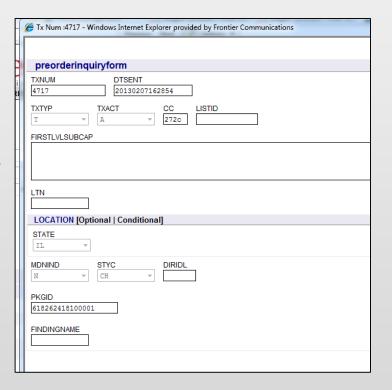
Update the following fields:

TXNUM: 4717

Remove LTN 6182624181

Package Id 618262418100001

Change STYC to CH



A response is returned, providing the caption header, caption indents and sub captions



VFO Pre-Order Viewing Indented Listings

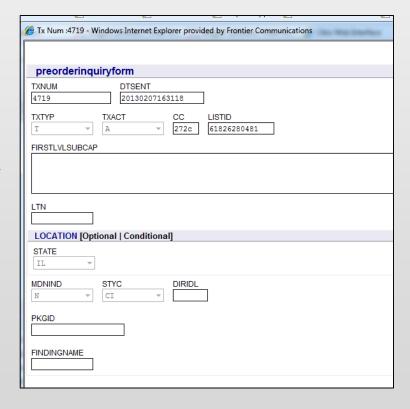
Our next step is to search by List id which returns *indented* listing information. This step is performed for each indented listing, and is limited to the details of the indented listing only. To perform this search utilizes the same TXNUM previously used, by clicking on the change button.

Update the following fields:

Remove package id: 618262418100001

Populate the List id: 61826280481

Change STYC to CI



VFO Pre-Order Viewing Indented Listings

The details of the indented listing is returned

nterfaceid nessagetype	FRONTIER-FRT-LSR-SND-PO-OE
nessagetype	FRONTIER-FRI-ESR-SIND-FO-OE
	EDI
ordertype	PREORDER
enderid	FTRPO
eceiverid	FTRRCVPO
sogversion	9.30
response	
ransactiontype	855
ransactionsetpurposecode	11
acknowledgmenttypecode	AT
preorderinquiryresponse	
xnum	4719
Itsent	2013020716:31:00
xtyp	T
cc	272c
ocation Section	
state	IL
lirsast	IL .
directorylistingdata	
oa	LZ
ndnind	N
tip	62863
ano	218
easn	13TH ST
city	MOUNT CARMEL
indingname	DIRECTOROFIN
ast	IL
azc	62863
ano	201
asn	N Pear Street
aloc	Mt Carmel
listing	
tn	6182628048
liridl	020716
loi	1
okgid	618262418100001
istnm	Director Of Instruction
eatn	6182624181

VFO Pre-Order Caption Listing 'SEE' Listing

SEE Listing (CSR Preorder)

When a directory listing appears within a caption, a CSR returns the directory code SEE followed by the (lead) telephone number for the caption listing. If the TN appears under several captions, the CSR returns several SEE codes followed by the lead number for each caption.

E	
272c	
ATN: 6182628886	
LST	
SA 201 PEAR	ST , MOUNT CARMEL , IL 62863
SEE	618-262-4181
BILL	
USI	250082891475
Name	***WABASH COMMUNITY SCHOOL
Address Line 1	***BIG RIVER TEL CO, LLC
Address Line 2	24 S MINNESOTA ST

In this example, we're looking for the directory listing on 618-262-8886. The CSR returns **SEE 618-262-4181** indicating that the only directory listing for 262-8886 appears under the caption on 618-262-4181.

Follow the DLI preorder steps to get the details of the indented listing, or the entire caption.